

L 36 W/965

LUMILUX DE LUXE T8 | Tubular fluorescent lamps 26 mm, with G13 bases



Areas of application

- Ideal where color rendering is an important factor
- Public buildings
- Shops
- Supermarkets and department stores
- Industry

Product benefits

- Excellent color rendering
- Natural colors
- Available in many different light colors (3,000...6,500 K) for various applications
- High luminous flux

Product features

- Very good color rendering group: 1A (R $_a$: \geq 90) Long service life: up to 16,000 h (with preheat ECG)
- Dimmable



Technical data

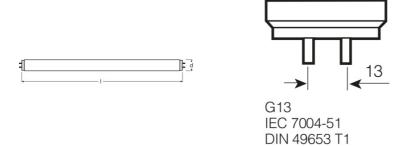
Electrical data

Nominal wattage	36.00 W
Rated lamp efficacy (HF data 25 °C)	Under clarification by authority and standardization body
Rated lamp efficacy (standard condition)	79 lm/W
Rated wattage	36.00 W

Photometrical data

Color rendering index Ra	≥90
Rated luminous flux	2850 lm
Luminous flux at 25 °C	2850 lm
Light color	965
Color temperature	6500 K
Nominal luminous flux	2850 lm
Light color as per EN 12464-1	LUMILUX DE LUXE Cool Daylight
Rated LLMF at 2,000 h	0.92
Rated LLMF at 4,000 h	0.90
Rated LLMF at 6,000 h	0.88
Rated LLMF at 8,000 h	0.86
Rated LLMF at 12,000 h	0.85
Color coordinates chromaticity diagram	0.313/0.327

Dimensions & weight



Tube diameter	26 mm	
Length	1200.0 mm	
Length with base excl. base pins/connection	1200.00 mm	
Diameter	26.0 mm	

Maximum diameter 26.0 r	nm
-------------------------	----

Temperatures

Rated ambient temp.w.max.luminous flux 25.0 °C
--

Lifespan

Service life	16000 h ¹⁾
Lifespan	20000 h ¹⁾
Rated lamp survival factor at 2,000 h	0.99
Rated lamp survival factor at 4,000 h	0.99
Rated lamp survival factor at 6,000 h	0.99
Rated lamp survival factor at 8,000 h	0.99
Rated lamp survival factor at 12,000 h	0.90
Operation mode LLMF/LSF	50 Hz
Rated lamp life time	20000 h
Nominal lamp life time	20000 h

¹⁾ With preheat ECG

Additional product data

Base (standard designation)	G13
Lamp mercury content	4.6 mg
Appropriate disposal acc. to WEEE	Yes

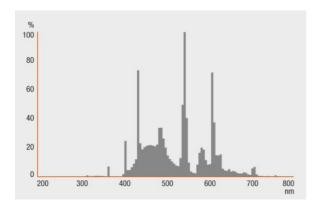
Capabilities

Suitable for indoor	Yes
---------------------	-----

Certificates & standards

Energy efficiency class	A
Energy consumption	43 kWh/1000h

Light Distribution



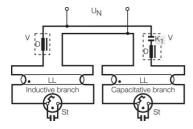
Spectral power distribution



Guarantee

Safety advice

In case of lamp breakage: www.osram.com/brokenlamp



Circuit diagram

Logistical Data

Product code	Product description	Packaging unit (Pieces/Unit)	Dimensions (length x width x height)	Volume	Gross weight
4008321111395	L 36 W/965	Shipping carton box 25	976 mm x 423 mm x 145 mm	59.86 dm³	5450.00 g

The mentioned product code describes the smallest quantity unit which can be ordered. One shipping unit can contain one or more single products. When placing an order, for the quantity please enter single or multiples of a shipping unit.

References / Links

For more information on QUICKTRONIC electronic control gear go to

www.osram.com/QUICKTRONIC

Disclaimer

Subject to change without notice. Errors and omission excepted. Always make sure to use the most recent release.