

PRODUCT DATASHEET HO 24 W/940

LUMILUX DE LUXE T5 HO | Tubular fluorescent lamps 16 mm, high output, with G5 base



AREAS OF APPLICATION

- Industry
- Shops
- Supermarkets and department stores
- Ideal where color rendering is an important factor

PRODUCT BENEFITS

- Excellent color rendering
- Natural colors
- Perfect color matching

PRODUCT FEATURES

- Very good color rendering group: 1A (R_a: ≥ 90)
 Very good lumen maintenance: 90 % throughout the service lifetime of the lamp
- Long average lifetime: up to 24,000 h (with QUICKTRONIC ECG)
- Dimmable



TECHNICAL DATA

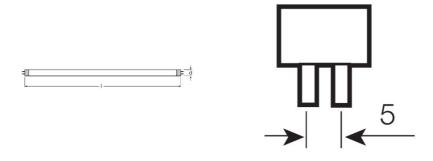
Electrical data

Rated lamp efficacy (HF data 25 °C)	62 lm/W
Rated wattage	22.50 W
Nominal wattage	24.00 W

Photometrical data

Color rendering index Ra	≥90	
Rated luminous flux	1400 lm	
Luminous flux at 25 °C	1400 lm	
Luminous flux at 35 °C	1570 lm	
Light color	940	
Rated color temperature	4000 K	
Nominal luminous flux	1400 lm	
Light color (designation)	LUMILUX DE LUXE Cool White	
Rated LLMF at 2,000 h	0.95	
Rated LLMF at 4,000 h	0.93	
Rated LLMF at 6,000 h	0.92	
Rated LLMF at 8,000 h	0.90	
Rated LLMF at 12,000 h	0.90	
Rated LLMF at 16,000 h	0.90	
Rated LLMF at 20,000 h	0.89	
Color temperature	4000 K	
Luminous flux	1400 lm	
Color rendering index Ra	≥90	

Dimensions & weight



Tube diameter	16 mm
Length	549.0 mm

Length with base excl. base pins/connection	549.00 mm
Diameter	16.0 mm
Maximum diameter	16.0 mm

Temperatures & operating conditions

Rated ambient temp.w.max.luminous flux	35.0 °C

Lifespan

Service life	19000 h ¹⁾
Lifespan	24000 h ¹⁾
Rated lamp survival factor at 2,000 h	0.99
Rated lamp survival factor at 4,000 h	0.99
Rated lamp survival factor at 6,000 h	0.99
Rated lamp survival factor at 8,000 h	0.99
Rated lamp survival factor at 12,000 h	0.99
Rated lamp survival factor at 16,000 h	0.97
Rated lamp survival factor at 20,000 h	0.85
Operation mode LLMF/LSF	HF
Rated lamp life time	24000 h
Nominal lamp life time	24000 h

 $^{^{1)}}$ With preheat ECG

Additional product data

Base (standard designation)	G5		
Mercury content	1.5 mg		
Show WEEE picto	Yes		
Product remark	Suitable for ECG operation only/Lamp designed for internal luminaire temperatures of 3040 °C; optimum luminous flux achieved at 35 °C		

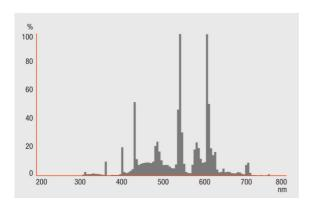
Capabilities

Suitable for indoor	Yes

Certificates & standards

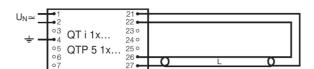
Energy efficiency class	A
Energy consumption	25 kWh/1000h

Light Distribution



Spectral power distribution

Wiring Diagram





Wiring diagram

Wiring diagram

SYSTEM GUARANTEE

OSRAM System+ Guarantee in combination with OSRAM ECGs

SAFETY ADVICE

In case of lamp breakage: www.ledvance.com/brokenlamp

LOGISTICAL DATA

Product code	Packaging unit (Pieces/Unit)	Dimensions (length x width x height)	Gross weight	Volume
4008321233028	Sleeves 1	570 mm x 19 mm x 23 mm	63.50 g	0.25 dm ³
4008321233035	Shipping carton box 10	589 mm x 48 mm x 104 mm	706.00 g	2.94 dm³

The mentioned product code describes the smallest quantity unit which can be ordered. One shipping unit can contain one or more single products. When placing an order, for the quantity please enter single or multiples of a shipping unit.

REFERENCES / LINKS

For more information on the system guarantee and the terms and conditions of the guarantee visit

www.ledvance.com/system-guarantee

DISCLAIMER

Subject to change without notice. Errors and omission excepted. Always make sure to use the most recent release.