

SON-T Comfort 150W/621 E40 SLV

Product family description High Pressure Sodium lamp with clear tubular outer bulb and a comfortable colour impression

Product Features

- · Clear tubular outer bulb
- · Warm white colour temperature and acceptable colour rendering to create a pleasant ambience
- · Robust construction is vibration- and shock-resistant leading to a reliable life

Product Benefits

• The ideal balance between colour impression and energy efficacy

Environment

- This product is RoHS compliant
- This product is covered by WEEE

Application

- City centres and residential areas
- Decorative floodlighting
- · Commercial and industrial applications
- Recreational sports facilities Outdoor and Indoor


Product data				
Order code	192288 15			
Full product code	871150019228815			
Full product name	SON-T Comfort 150W/621 E40 SLV			
Order product name	SON-T Comfort 150W/621 E40 SLV/12			
Packing type	1 Sleeve			
Pieces per pack	1			
Packing configuration	12			
Packs per outerbox	12			
Bar code on pack - EAN1	8711500192288			
Bar code on intermediate packing - EAN2				
Bar code on outerbox - EAN3	8711500192707			



	D. J J			
Product data				
Logistic code(s) - 12NC	9281 546 09230			
ILCOS code	STM- 150- H/E- E40			
Net weight per piece	0.134 KG			
Successor order code				
System Description	External Ignitor			
Cap- Base	GES [GES]			
Bulb	T46 [T 46mm]			
Bulb Finish	Clear			
Burning Position	any [Any/Universal]			
Rated Lamp Wattage	150W			
Colour Code	621			
Colour Rendering Index	65 Ra8			
Colour Temperature	2150 K			
Lamp Luminous Flux EM	13000 Lm			




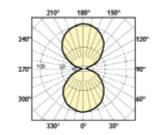
SON-T Comfort

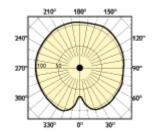


Cap-Base GES



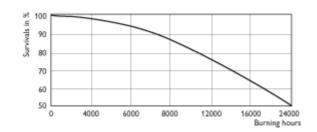


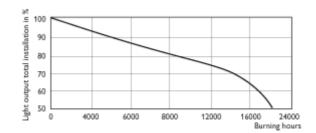




SON-T Comfort

Burning Position any

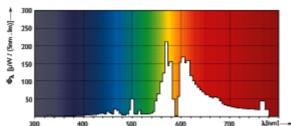




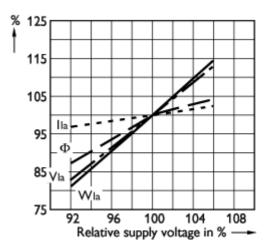
SON-T Comfort

SON-T Comfort



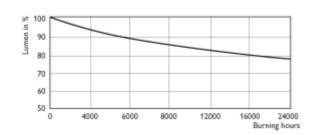


300 400 500 600 700

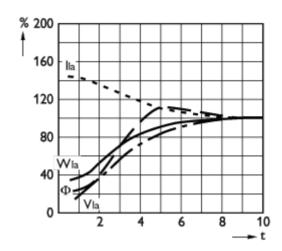


il SON-T Comfort

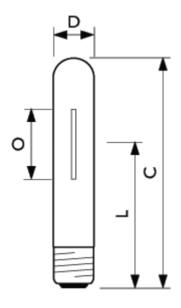




SON-T Comfort



il SON-T Comfort



SON-T Comfort

	С	D	L	0
Full product name	Max	Max	Nom	Nom
SON-T Comfort 150W/ 621 E40 SLV	211	47	132	43

