

QL 85W Induction Lighting System





QL Induction Lighting Systems

QL induction lighting is used for professional, general and special lighting applications because of its unmatched durability and high luminous efficacy with excellent light quality. QL offers a nearly maintenance free operation and superior energy saving. Induction lighting systems have an unique long performance life up to 100,000 hours because there is no use of electrodes in the induction system. In many cases the systems lifetime is determined at 60,000 hours, which equals approximately 15 years based on 4000 burning hours per year.

The major features of QL lamp systems, and their related benefits for the user, are:

Benefits

- Easy installation
- Good color rendering (Ra > 80) and choice of color temperature
- Useful light immediately after switch on
- Easy to use as retrofit or in new construction applications
- Economic, environment-friendly lighting in situations with long burning hours
- Lowest maintenance costs

Features

- Dimmable to 50%
- · Crisp white light with no color shift.
- Operates in hot and cold environments amalgam control.
- High lumen efficiency 85W QL features 12,000 initial lumens.
- Also available in 55 and 165 watts.

Application

Ideal for street lighting, bridges and tunnels, hazardous areas, cold storage warehouses and hard-to-reach applications.

Compliances and approvals

- Safety
 IEC 62532, IEC 61347-1, IEC 62471
- Performance IEC 62639 (in prep.), IEC 60929
- Quality standard ISO 9001
- Environmental management system ISO 14001
- Electromagnetic Compatibility EN 55015, EN 55022
- Vibration and (thermal)shocks IEC 60068





QL 85W Lamp

PRODUCT DATA

Product number

Full product name

Pieces/sleeve Sleeves per box Net weight

Light Technical Characteristics

Chromaticity Coordinate X
Chromaticity Coordinate Y
RA
Luminous Flux System
Luminous Efficacy System
Luminous Efficacy Lamp
Luminance Average EL
P.E.T.(NIOSH)
Damage Factor (Dfc)

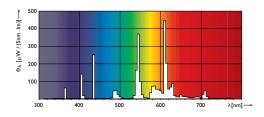
PHOTOMETRIC DATA

QL08500027	QL08500030	QL08500040	QL08500050
QL Twist Base	QL Twist Base	QL Twist Base	QLTwist Base
85W 827	85W 830	85W 840	85W 850
1			
6			
0.137 kg per piece			

2700K	3000K	4000K	5000K
476	444	392	346
417	404	385	359
>80	>80	>80	>80
6100 lm	6200 lm	6200 lm	6100 lm
72 lm/W	73 lm/W	73 lm/W	72 lm/W
85 lm/W	86 lm/W	86 lm/W	79 lm/W
7.0 cd/cm2	7.5 cd/cm2	7.5 cd/cm2	7.0 cd/cm2
>24h	>24h	>24h	>24h
<0.6	<0.6	<0.6	<0.6

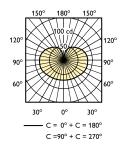
Spectral energy distribution

	500 r								
Ï							п		
<u>-</u>	400		+-				 		-
Φλ [μW / (5nm.lm)]	300								
>	300		_ n						
<u>ٿ</u> <	200						<u> </u>		
Ð			n I		ľ				
	100	-					Л		
			الحال		ل	7,7	┚╴┖┈	17	
	30	0	400	50	0	60	0	700	λ[nm]-

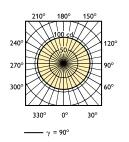


Typical Spectral energy distribution of QL 85W 3000K.

LIGHT DISTRIBUTION



Typical light distribution of QL 85W



Typical light distribution of QL 85W, Azimuth angle



QL 85W Power coupler

PRODUCT DATA

Product number

Product description Pieces per box Net weight

Characteristics

Storage temperature
Operating temperature
Operating Position
Safety approvals
EMC approvals
Cable length
Connectors
Net Weight

PC08500000
QL Power Coupler 85W
6
0.200 kg per piece
-40°C to +85°C
-40°C to +55°C _{ambient}

Universal
C-UL-US and CE
Complies with all international EMC requirements
555 mm / 21.9 inch
N/A
0,200 kg per piece

For detailed information and guiding concerning the development of appropriate luminaire designs please visit our website www.qlcompany.com; "Information for Original Equipment" (OEM Guide).

Specifications subject to change without notice.





QL 85W Generator

PRODUCT DATA

Product number

Product description Pieces per box Net weight

Dimmable

Product number Product description Pieces per box Net weight

Features

Gen	eral	Cha	ract	teris	tics

Lifetime system
Efficiency
Cooling
Tcase
Storage
Operating temp.

Operating temp.
Operating position
Safety approvals
EMC approvals

Electrical Characteristics

Input line freq.
Power Factor
Current THD
Output Voltage
Switching freq.
Current nom.
Run-up/short
Ignition
Dimming

Product Dimensions

Dimensions (L x W x H) Connectors

6 6	L Generator 85W 100-120V .580 kg per piece
	.580 kg per piece
0.500 km man min na	580 kg per piece
0.580 kg per piece 0.	
GE08523001 GI	E08512001
QL Generator 85W 200-277V QI	L Generator 85W 100-120V
6 6	
0.580 kg per piece 0.	.580 kg per piece
High Reliability	
Instant hot and cold (re)start	
Operates in hot and cold environments	
Dimmable to 50%	
L 70 >70.000 hrs	
Power Factor Correction included	
Limited inrush current	
Output Power Stabilized	
Protections	
- Open/short output	
- Thermal	
- Lamp end of life	
Extended protection against mains faults and de	eviations

100.000 hrs at Tc=72°C

> 90%, max. load

convection, dependent on system set-up, heat sinking required

82°C max (72°C for full life)

-40°C to +85°C

-40°C to +55°C ambient

Universal

C-UL-US and CE

Complies with all international EMC requirements

45 - 66Hz

> 0.92

ANSI C82.11-2002

130 - 220 V_{ac}

2.67 MHz ± 8%

Depending on lamp

 $< 1.8 \times I_{nom}$

1.2 kVp

EN60929, 1-10 V_{dc} analog

50-100% output power

152 x 76 x 41 mm / 6.0 x 3.0 x 1.6 inch

Cage clamp terminals



QL 85W System

DIMENSIONAL DRAWING

Product dimensions Overall length C (Max) Length gear C3 (Norm) Diameter D (Max) Height gear H (Norm) Cable length X (Norm)

SYSTEM DATA

General Characteristics

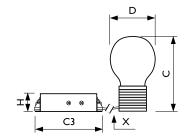
Operating Position Life System to 5% failures Life System to 10% failures Life System to 20% failures Life System to 50% failures

Electrical Characteristics

System Power
Operating Frequency
Ignition Time
Run-up time 70%
Re-ignition Time

Environmental Characteristics

180.5 mm / 7.11 inch 154 mm / 6.06 inch 111 mm / 4.37 inch 40.8 mm / 1.61 inch 555 mm / 21.85 inch



Universal			
40,000 hr			
60,000 hr			
80,000 hr			
100,000 hr			

85 W	
2.650 MHz	
0.5 sec	
10 min	
0.5 sec	

Mercury (Hg) Content 5.0 mg

North America distribution and sales:

Nedap Light Controls USA 14A Industrial Way Atkinson, NH 0381, USA Phone: 603 458 2089 Fax: 603 458 5632 info@ql-inductionlighting.us www.nedap-qlinduction.com

EMEA manufacturing and sales:

QL Company B.V. Philipsweg 1 NL-6026 RA Maarheeze Phone: +31 88 1269170 Fax: +31 88 1269199 sales@qlcompany.com www.qlcompany.com

Asia-Pacific distribution and sales:

IMT Far East Pte. Ltd. 7500A Beach Road The Plaza #11-318/319 Singapore 199591 Phone: +65 63415153 Fax: +65 63415150 sales@qlcompany.sg